

# **Guidelines for authors - SALTISE 2024**

This guide is intended to support authors during the submission process. It consists of three parts:

- Abstract criteria
- Setting up an EasyChair account
- Proposal submission in EasyChair

If you do need help, please contact our team at: info@saltise.ca

### 1) Abstract criteria

### a) Proposals must include

- Proposal title
- Keywords at least 3
- Abstract 75 words (this will appear in the conference program)
- Description min. 250, max. 600 words
- Submissions and presentations may be in either English or French.

### b) Topics can include

- Best practices and advice on using new pedagogies (i.e., using active learning approaches, flipped-classroom, blended learning, e-learning, etc.)
- Implementation of technological innovations (i.e., online technologies, using tablets, interactive whiteboards, etc.)
- Research findings from educational psychology, science education, educational technology, learning sciences, adapted education, etc.
- Special topics that impact instruction and learning (i.e., universal design learning (UDL), student cognitive development, data mining, data analytics, etc.)

## c) Evaluation criteria

- Submissions will be evaluated according to:
- Potential to contribute to the knowledge base of the SALTISE community
- Theoretical orientation / conceptual framework
- Research design / method
- Findings / conclusion
- Clarity and writing



### 2) Set up an EasyChair account

First, you will need to set up an account (username and password) as an author. Go to https://easychair.org/account/signup.

Follow the provided instructions to verify and then click on "Continue". Complete the form (as shown in Figure 1).

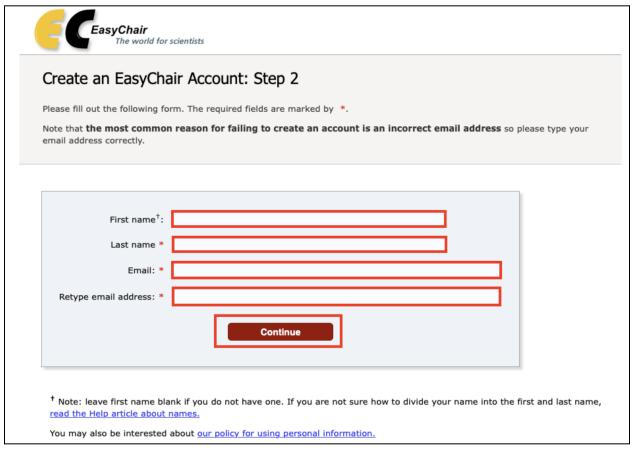


Figure 1: Fill in the form

You will receive a confirmation email. Use the link provided in the email to continue the account registration process. Fill out all of the required information (as shown in Figure 2), and click the "Create my account" button to finalize the account registration process.

**Note:** If your username appears taken, it is possible that you have signed up for EasyChair in the past for another conference. In this case, you simply need to ask the system to remind you of your password based on your username.



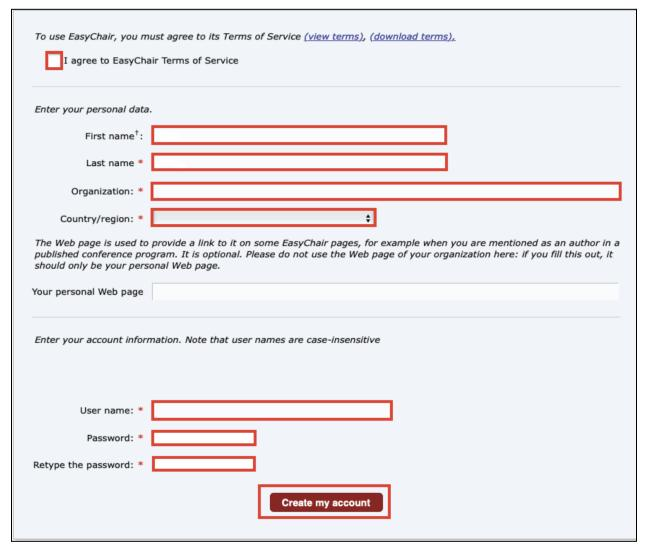


Figure 2: Create an account

After the account is registered, you may log in to SALTISE 2024 simply by clicking on the following link <a href="https://easychair.org/my/conference?conf=saltise2024">https://easychair.org/my/conference?conf=saltise2024</a>. You might need to fill in the username and password you set when creating your account in the previous step.

#### 3) Submit your proposal in EasyChair

- Log in to the EasyChair website for SALTISE 2024: https://easychair.org/my/conference?conf=saltise2024
- Select "make a new submission"

The link is located under "Author" (as shown in Figure 3).





Figure 3: The main page for authors

- Fill out the information about each of the authors
- Fill out the title, text abstract, and keywords for your paper
- Fill out the section "Other Information and Files"
- Finally, click on the "Submit" link to submit your abstract (as shown in Figure 4)

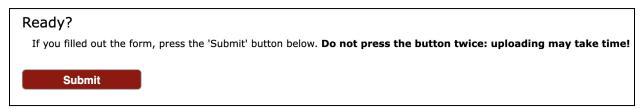


Figure 4: Proposal submission

At the end of the submission procedure (a new submission or an update of an old one), you will receive a confirmation email from SALTISE2023@easychair.org. Once the review process is completed, you will also receive acceptance/rejection notification with reviews by email.